

January - December

PERFORMANCE REPORT 2018

BRUNE

ABODE OF PEACE

Prepared by:

Statistics Unit, Tourism Development Department, Ministry of Primary Resources and Tourism, Brunei Darussalam

Report as of February 2019



Contents



- 1. International Visitor Arrivals by Overall, 2010 2018 (Page 3)
- 2. International Tourist Arrivals by Air, 2010 2018 (Page 4)
- 3. Top 10 Countries, 2018 and 2017 & 2018 (Page 5 & 6)
- 4. Tourist Air Arrivals by Region, 2018 and 2017 & 2018 (Page 7 & 8)
- 5. Purpose of Visit, 2018 and 2017 & 2018 (Page 9 & 10)
- 6. Places of Interest, 2018 and 2017 & 2018 (Page 11 & 12)
- 7. Accommodation, 2012 2017 (Page 13 & 14)
- 8. Length of Stay & Occupancy Rate, 2012 2017 (Page 15)
- 9. Travel Agent, 2012 2018 (Page 16)
- 10. Employment, 2012 2018 (Page 17)
- 11. Monthly Trend and Target, 2017 & 2018 (Page 18 & 20)
- 12. Quarterly Trend and Target, 2018 (Page 19 & 21)
- 13. Target Performance for 2018/2019 (Page 22)



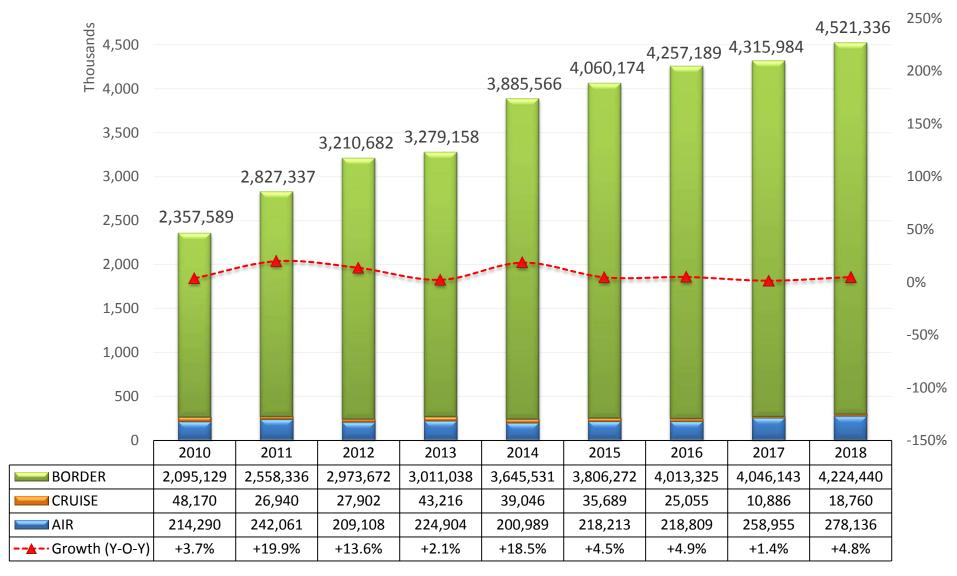






International Visitor Arrivals to Brunei, 2010 - 2018

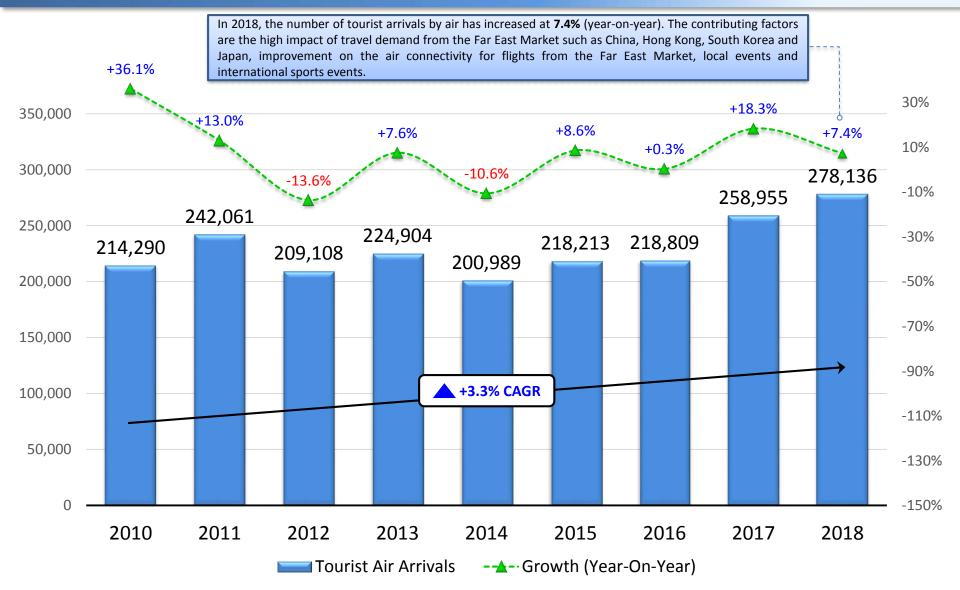




Over the past 9 years (2010-2018) visitor arrivals have shown a Compound Annual Growth Rate (CAGR) of +3.3% by air, -11.1% by cruise and +9.2% by border.

International Tourist Arrivals to Brunei by Air, 2010 - 2018

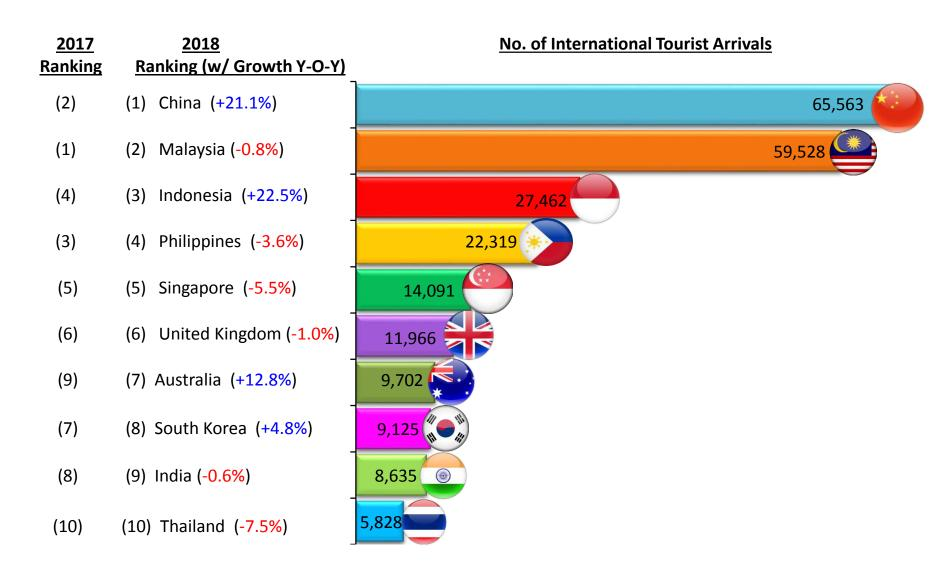




Over the past 9 years (2010-2018), visitor arrivals by air have shown a Compound Annual Growth Rate (CAGR) of +3.3%.

International Tourist Air Arrivals from Top 10 Countries, 2018

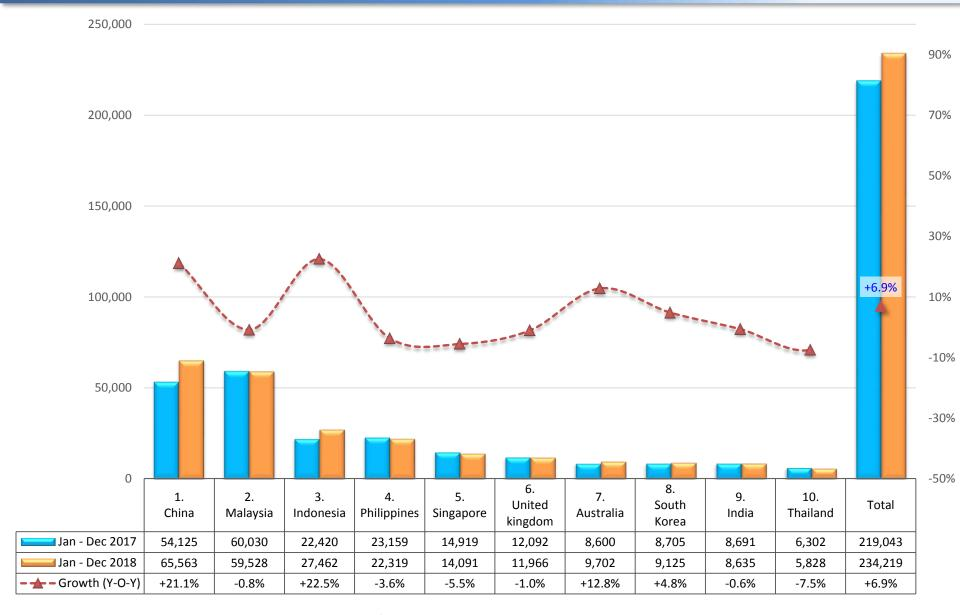




Source: Tourism Development Department, Ministry of Primary Resources and Tourism; and Immigration and National Registration Department, Ministry of Home Affairs.

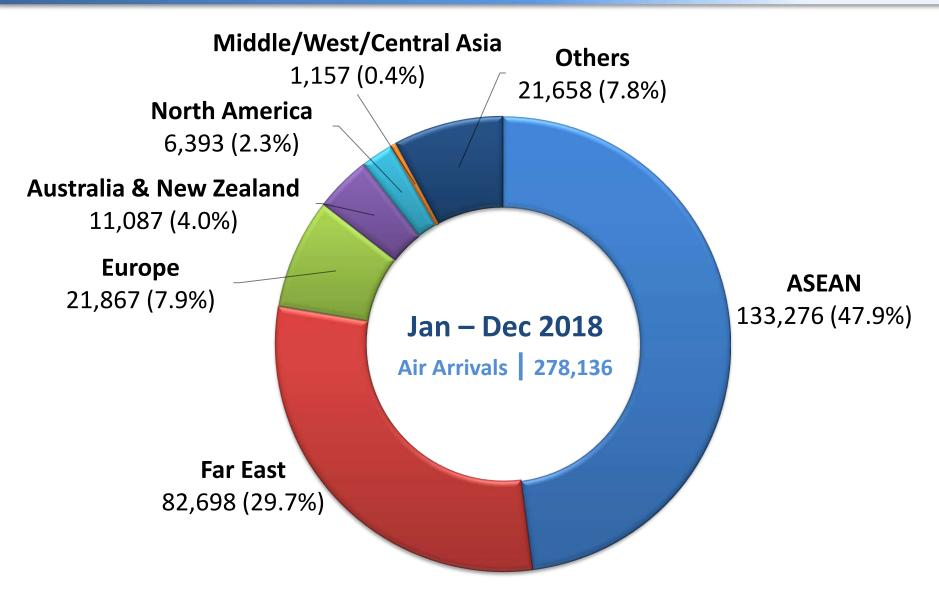
International Tourist Air Arrivals from Top 10 Countries, 2017 & 2013





International Tourist Air Arrivals by Region, 2018

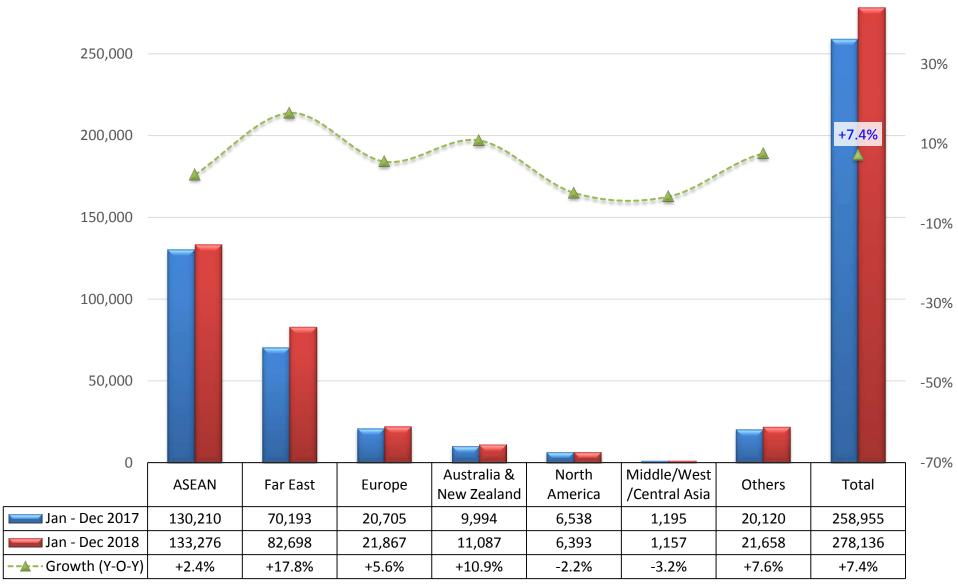




Source: Tourism Development Department, Ministry of Primary Resources and Tourism; and Immigration and National Registration Department, Ministry of Home Affairs.

International Tourist Air Arrivals by Region, 2017 & 2018

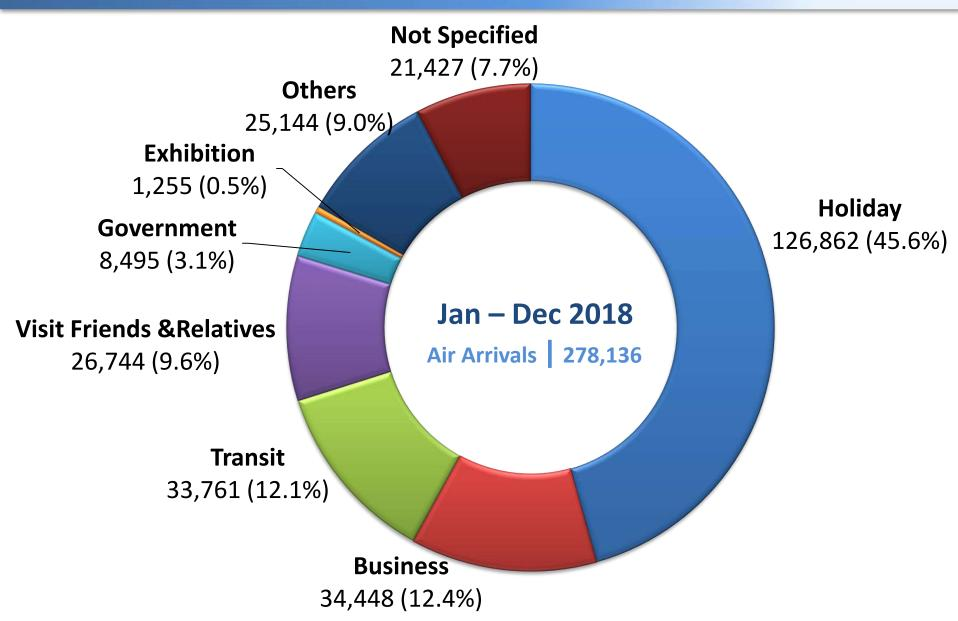




Source: Tourism Development Department, Ministry of Primary Resources and Tourism; and Immigration and National Registration Department, Ministry of Home Affairs.

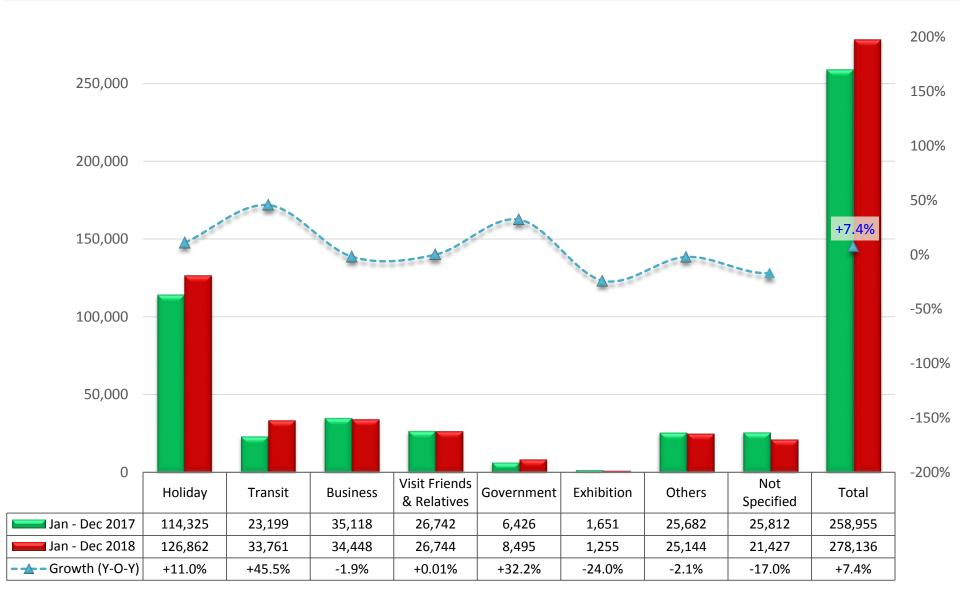
International Tourist Air Arrivals by Purpose of Visits, 2018





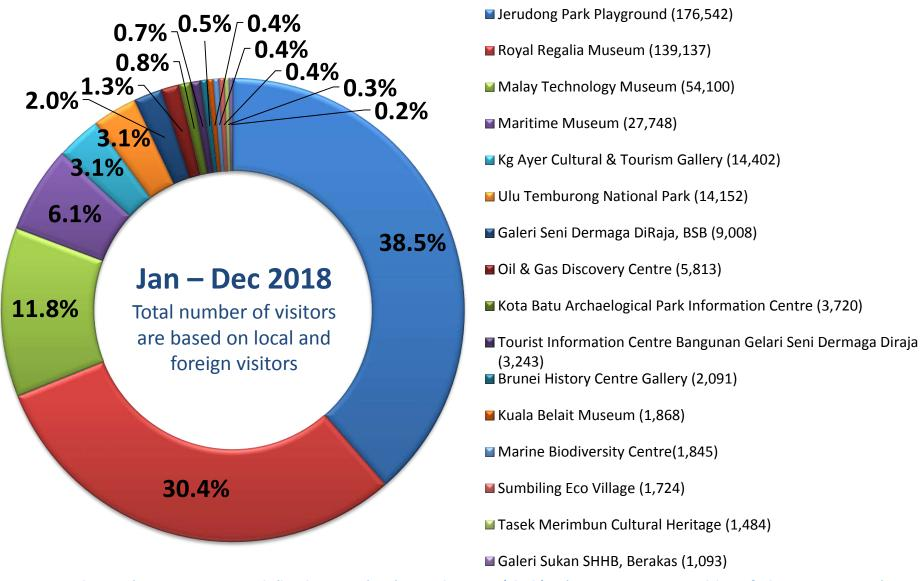
International Tourist Air Arrivals by Purpose of Visits, 2017 & 2018





Places of Interest in Brunei Darussalam, 2018

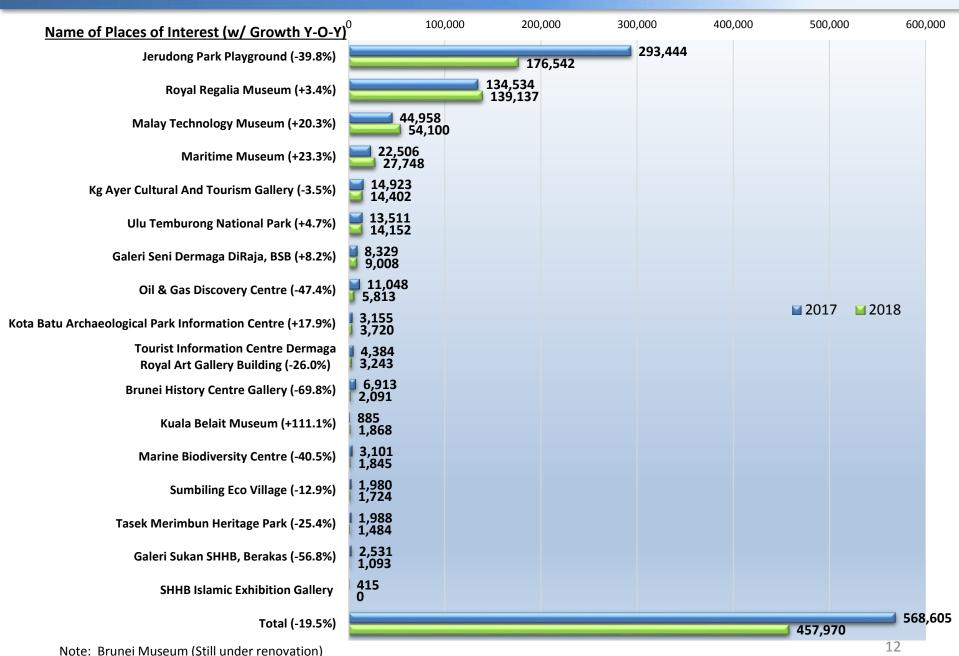




Source: Tourism Development Department, Biodiversity Research and Innovation Centre (BioRic) and Forestry Department, Ministry of Primary Resources and Tourism; Ministry of Culture, Youth and Sport; State Mufti Department, Prime Minister's Office; Hasa Incentive Sdn Bhd, Jerudong Park Country Club Sdn Bhd; Oil & Gas Discovery Centre and Brunei Shell Petroleum Co. Sdn Bhd.

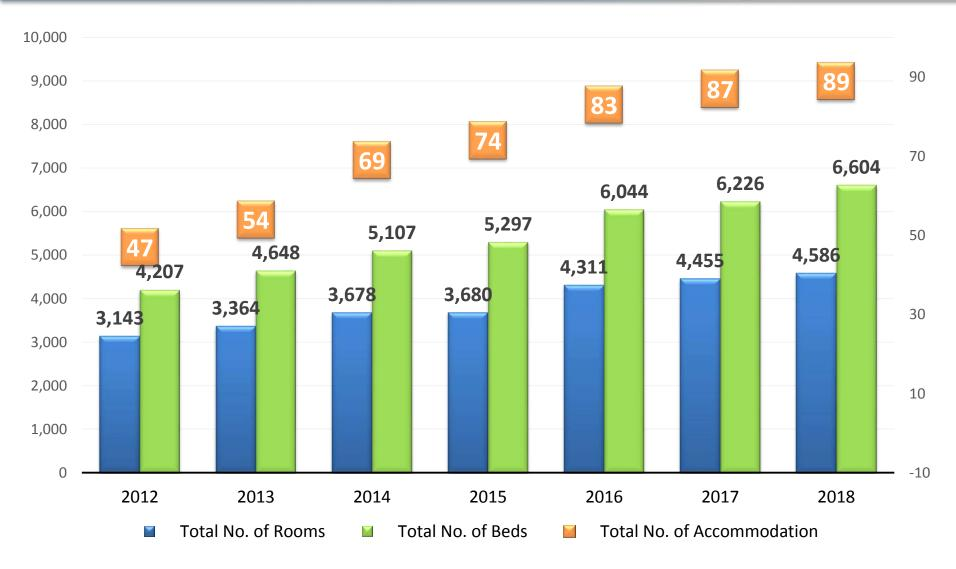
Places of Interest in Brunei Darussalam, 2017 & 2018





Accommodation, 2012 - 2018

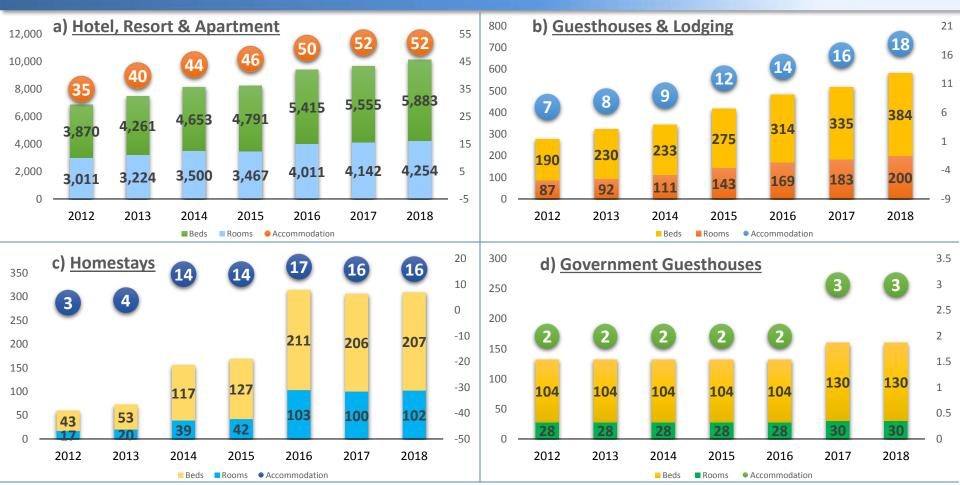




Note: Based on Hotel, Resort & Apartment; Guesthouses & Lodging; Government Guesthouses and Homestay.

Types of Accommodations, 2012 - 2018





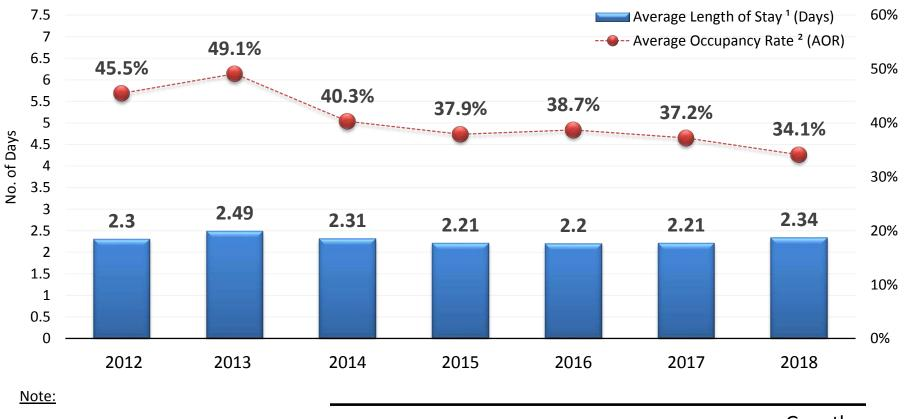
Definition:

- a) **Hotels, Resort & Apartments**: Accommodation for tourists or guests for hire or any other form of reward that offers professional service and for Resorts is situated in a suitable location free of noise, atmospheric and marine pollution. Such as (*Radisson Hotel Brunei Darussalam, The Empire Hotel & Country Club and Abdul Razak Hotel Apartment*);
- b) **Guesthouses & Lodging**: Accommodation provided in a private house or commercial building run by the owner. Such as (*Nazira Guesthouse, Freme Rainforest Lodge House and Sumbiling Eco Village*);
- c) **Government Guesthouses**: Accommodation provided in a private house or commercial building run by the Government. Such as (*Pusat Belia and Rumah Persinggah Kerajaan*)
- d) **Homestays**: A form of hosted accommodation at a residence where guests will stay with the host's family and experience the everyday way of life of the family and community. Such as (*Baitul Wajihah Homestay, Kampong Sungai Matan Homestay and Kunyit 7 Lodge*)

Source: Tourism Development Department, Ministry of Primary Resources and Tourism; and Accommodations in Brunei Darussalam.

Length of Stay and Occupancy Rate, 2012 - 2018





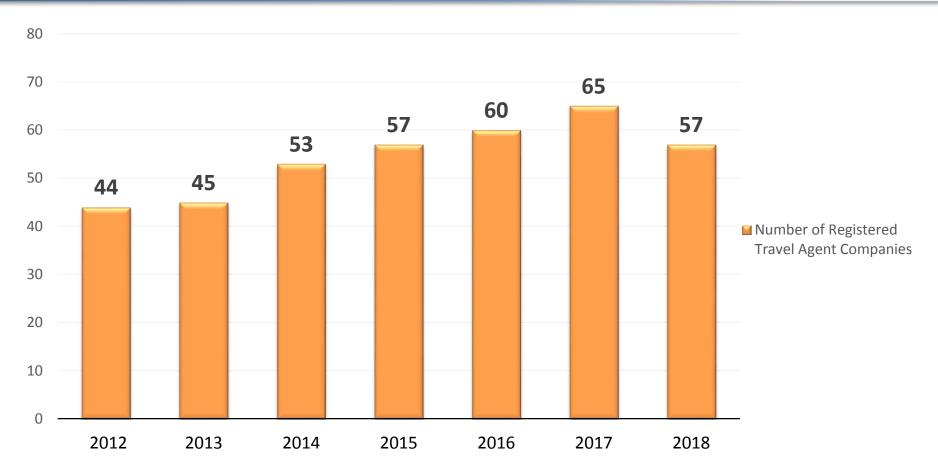
¹ Based on Hotels and Air Arrivals only

 ² 2012 – Based on 13 accommodations only 2013 – Based on 11 accommodations only 2014 – Based on 13 accommodations only 2015 – Based on 33 accommodations only 2016 – Based on 22 accommodations only 2017 – Based on 24 accommodations only 2018 – Based on 28 accommodations only

Performance (AOR)	2017	2018	Growth (Y-O-Y)
23 Apartments & Hotels only	37.4%	34.2%	-8.7%
Top 5 Contributors	64.2%	60.2%	-6.2%

Travel Agents, 2012 - 2018





Note:

Number of registered Travel Agents under the Tourism Development Department are based on inbound and outbound travel.

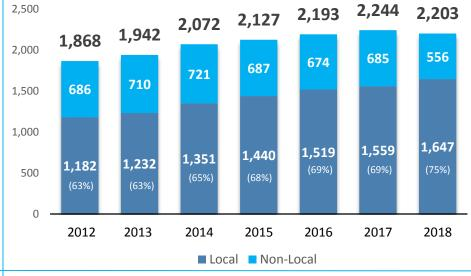
Source: Tourism Development Department, Ministry of Primary Resources and Tourism; and Travel Agents in Brunei Darussalam.

Employment, 2012 - 2018

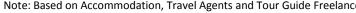
2,500

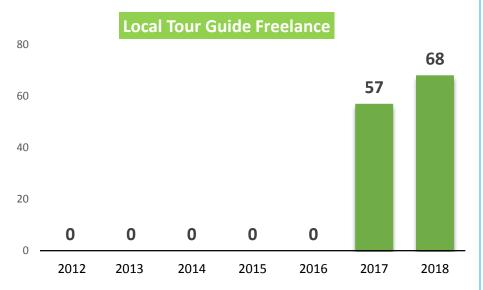






Accommodation







Local

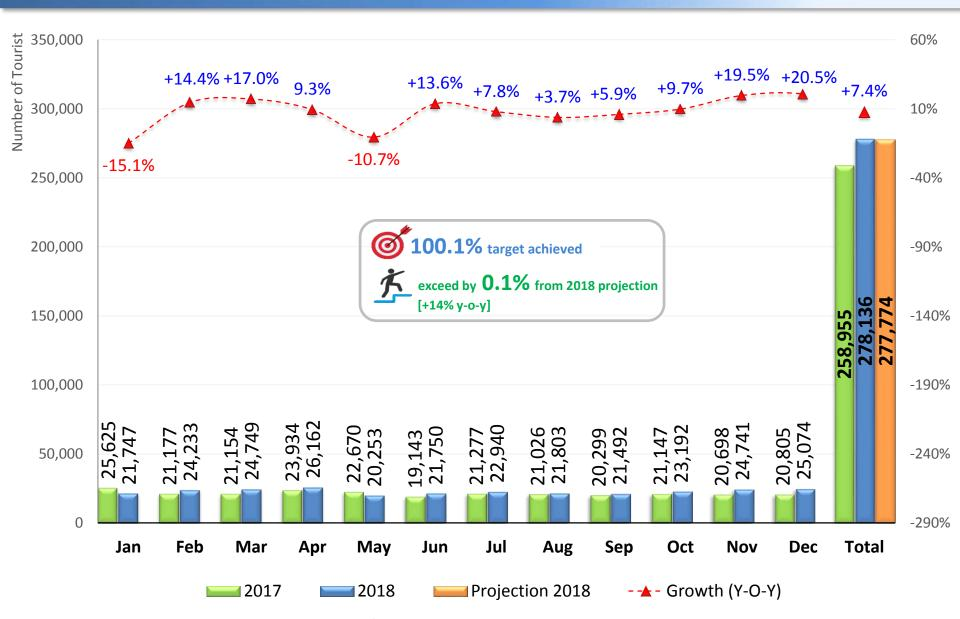
Non-Local

17

Source: Tourism Development Department, Ministry of Primary Resources and Tourism; Travel Agents in Brunei Darussalam; and Accommodations in Brunei Darussalam.

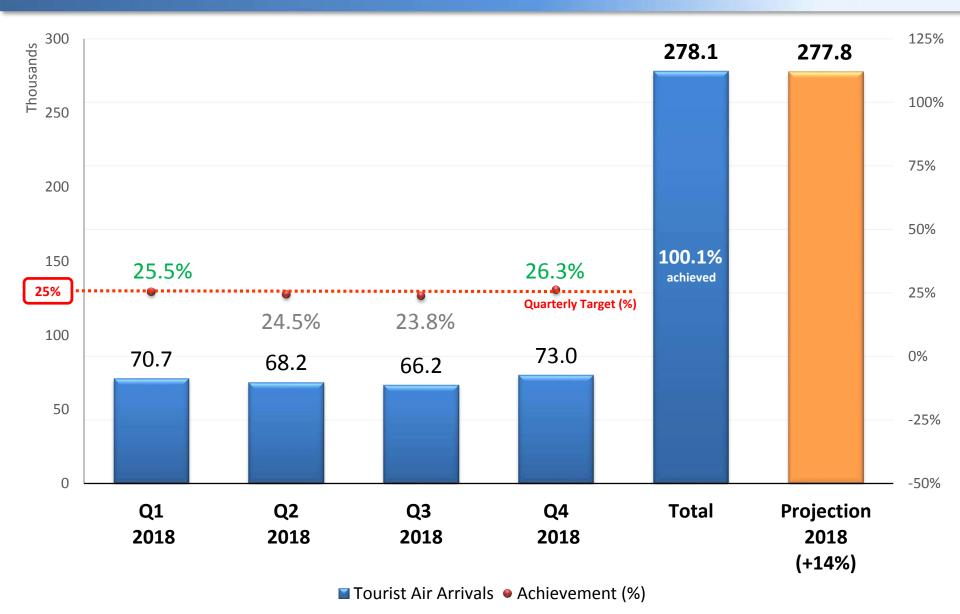
International Tourist Air Arrivals by Monthly Trend and Target, 2017 & 2018





International Tourist Air Arrivals by Quarterly Trend and Target, 2018

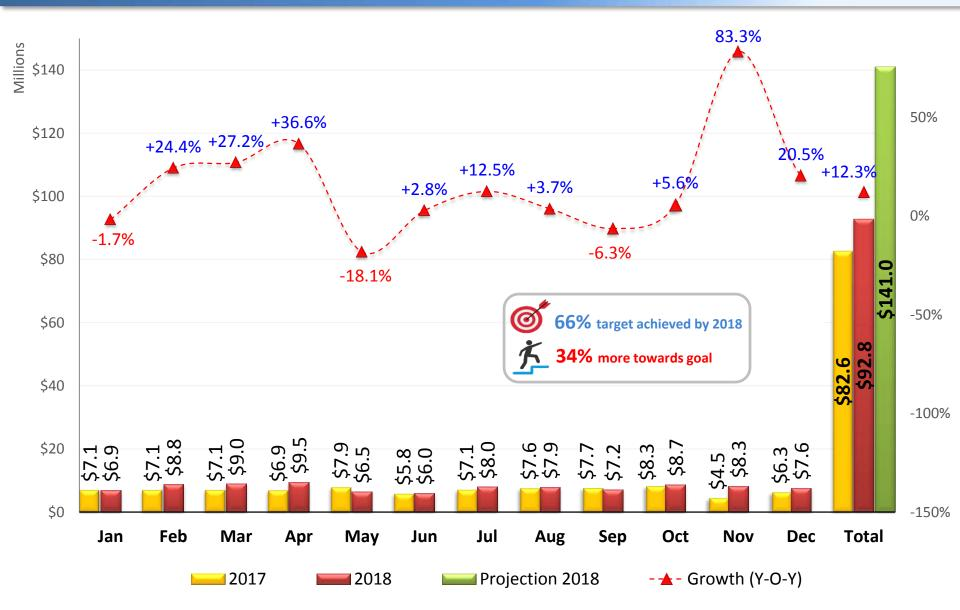




Source: Tourism Development Department, Ministry of Primary Resources and Tourism; and Immigration and National Registration Department, Ministry of Home Affairs

Tourism Receipts by Monthly Trend and Target, 2017 & 2018





Tourism Receipts by Quarterly Trend and Target, 2013





Target Performance, 2018 / 2019



2018



year-on-year to reach



277,774 Estimated

>0.1%
exceed
Projection

Achievement on Tourist Air Arrivals:

 $278,\!136$ of 277,774 (100.1%)

(Jan - Dec 2018)

Tourist Air Arrivals



 $B\$141m_{\text{\tiny Estimated}}$



Achievement on Tourism Receipts:

m B\$93m of B\$141m (66%)

(Jan - Dec 2018)

2019



year-on-year to reach



 $300,\!273$



 $B\$174m_{\text{\tiny Estimated}}$















BRUNE

ABODE OF PEACE

www.bruneitourism.com

